

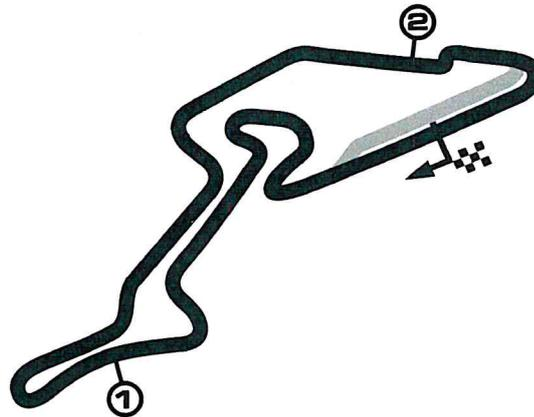
PORSCHE

20 JAHRE
SPORTS CUP
DEUTSCHLAND

Porsche Sports Cup Nürburgring

Porsche Sprint Challenge GT4

Rennen 2



Nürburgring / GP-Kurs 5137 mtr.

15. - 16. Juni 2024

wige



KESSLER

VELTINS

DMSB

Porsche Sports Cup Nürburgring

15. - 16. Juni 2024

Nürburgring / GP-Kurs, Länge 5137 m

Porsche Sprint Challenge GT4

Ergebnis Rennen 2

Gestartet : 25

Gewertet : 25

nicht gewertet : 0

PORSCHE

20 JAHRE SPORTS CUP DEUTSCHLAND

DMSB Reg.Nr. R14211/24

Pl.	Nr.	Kl.	Bewerber Fahrer, Ort	Fahrzeug Porsche Club Nr.:	Rd.	Zeit Rückstand	Schnitt Abstand	Schnellste Runde	km/h
1	143	1c	SRS Team Sorg Rennsport Kalus Niklas, Duisburg (DEU)	Cayman GT4 RS Clubsport (982)	14	31:00.557	139.154	2:05.129 Rd.2	147.793
2	92	1c	SEEBACH Motorsport Roth Sebastian, Meschede (DEU)	Cayman GT4 RS Clubsport (982)	14	31:20.949 20.392	137.646 20.392	2:07.646 Rd.5	144.879
3	29	1c	SEEBACH Motorsport Seebach Marco, Rosbach vor der Höhe (DEU)	Cayman GT4 RS Clubsport (982)	14	31:21.766 21.209	137.586 00.817	2:06.681 Rd.2	145.982
4	35	1b	W&S Motorsport Schneider Luciano, Wannweil (DEU)	Cayman GT4 Clubsport (982)	14	31:29.923 29.366	136.992 08.157	2:07.649 Rd.3	144.875
5	222	1c	Fico Giuseppe, Ibbenbüren (DEU)	Cayman GT4 RS Clubsport (982)	14	31:34.194 33.637	136.683 04.271	2:07.827 Rd.6	144.674
6	110	1c	East-Racing Motorsport Schubert Paul-Henry, Münsterdorf (DEU)	Cayman GT4 RS Clubsport (982)	14	31:36.638 36.081	136.507 02.444	2:06.781 Rd.2	145.867
7	42	1c	[a-workx] Motorsport Team RaceData Reiter Daniel, Köln (DEU)	Cayman GT4 RS Clubsport (982)	14	31:40.766 40.209	136.211 04.128	2:08.860 Rd.6	143.514
8	74	1c	Schütz Motorsport Manolo, Frankfurt (DEU)	Cayman GT4 RS Clubsport (982)	14	31:44.868 44.311	135.917 04.102	2:09.057 Rd.2	143.295
9	173	1c	FORCH RACING BY ATLAS WARD Karwan Wojciech, Wroclaw (POL)	Cayman GT4 RS Clubsport (982)	14	31:45.010 44.453	135.907 00.142	2:09.380 Rd.3	142.937
10	101	1b	SR Motorsport Sander Michael, Bielefeld (DEU)	Cayman GT4 Clubsport (982)	14	31:52.506 51.949	135.375 07.496	2:09.928 Rd.3	142.334
11	97	1c	FORCH RACING BY ATLAS WARD Grycz Arkadius, Sroda Slaska (POL)	Cayman GT4 RS Clubsport (982)	14	31:52.553 51.996	135.371 00.047	2:09.054 Rd.3	143.298
12	78	1b	Moczek Sascha, Steinheim (DEU)	Cayman GT4 Clubsport (982)	14	31:58.436 57.879	134.956 05.883	2:10.362 Rd.4	141.860
13	127	1b	SRS Team Sorg Rennsport Krombach Christoph, Aßlar (DEU)	Cayman GT4 Clubsport MR (982)	14	32:00.484 59.927	134.812 02.048	2:10.365 Rd.3	141.857
14	30	1b	SEEBACH Motorsport Lausberg Kai, Meschede (DEU)	Cayman GT4 Clubsport (982)	14	32:01.495 1:00.938	134.741 01.011	2:09.677 Rd.3	142.610
15	109	1b	East-Racing Motorsport Schubert Lothar, Münsterdorf (DEU)	Cayman GT4 Clubsport MR (982)	14	32:11.689 1:11.132	134.030 10.194	2:10.014 Rd.3	142.240
16	96	1b	Nick Jan, Frankfurt am Main (DEU)	Cayman GT4 Clubsport (982)	14	32:12.216 1:11.659	133.994 00.527	2:10.677 Rd.6	141.518
17	59	1b	Kraft Norbert, Göppingen (DEU)	Cayman GT4 Clubsport (982)	14	32:43.811 1:43.254	131.838 31.595	2:11.392 Rd.3	140.748
18	68	1b	Kamper Jörg, Hamburg (DEU)	Cayman GT4 Clubsport (982)	14	32:45.476 1:44.919	131.726 01.665	2:10.952 Rd.5	141.221
19	13	1b	Meiners Claus, Meschede (DEU)	Cayman GT4 Clubsport MR (982)	14	32:46.252 1:45.695	131.674 00.776	2:13.538 Rd.5	138.486
20	36	1c	Schütz Motorsport Vitesse Louis, Mainhausen (DEU)	Cayman GT4 RS Clubsport (982)	14	33:10.314 2:09.757	130.082 24.062	2:13.322 Rd.3	138.711
21	19	1b	Wagner Andreas, Bünde (DEU)	Cayman GT4 Clubsport (982)	14	33:22.234 2:21.677	129.308 11.920	2:15.085 Rd.5	136.900
22	224	1b	Plusline Racing Team Lorbeer Marc, Berlin (DEU)	Cayman GT4 Clubsport (982)	13	31:02.591 1 Runde	129.074 1 Runde	2:15.373 Rd.3	136.609

SCHNELLSTE RUNDE: 143 Kalus Niklas 2:05.129 = 147.793 km/h



Datenservice und Zeitnahme:
wige SOLUTIONS GmbH & Co.KG, Meckenheim

Page 1

printed : 16.6.2024 - 13:14



Porsche Sports Cup Nürburgring

15. - 16. Juni 2024

Nürburgring / GP-Kurs, Länge 5137 m

Porsche Sprint Challenge GT4

Ergebnis Rennen 2

Gestartet : 25

Gewertet : 25

nicht gewertet : 0

PORSCHE

20 JAHRE
SPORTS CUP
DEUTSCHLAND

DMSB Reg.Nr. R14211/24

Pl.	Nr.	Kl.	Bewerber Fahrer, Ort	Fahrzeug Porsche Club Nr.:	Rd.	Zeit Rückstand	Schnitt Abstand	Schnellste Runde	km/h
23	313	1b	FORCH RACING BY ATLAS WARD Karczewski Marcin, Gdynia (POL)	Cayman GT4 Clubsport (982)	13	31:33.678 1 Runde	126.955 31.087	2:14.136 Rd.5	137.869
24	136	1b	Fischer Torben, Schieder-Schwalenberg	Cayman GT4 Clubsport (982)	13	31:34.556 1 Runde	126.896 00.878	2:11.495 Rd.4	140.638
25	203	1b	Bambach Rüdiger, Bad Dürkheim (DEU)	Cayman GT4 Clubsport (982)	12	32:10.368 2 Runden	114.962 1 Runde	2:19.779 Rd.4	132.303

SCHNELLSTE RUNDE: 143 Kalus Niklas 2:05.129 = 147.793 km/h

Vorbehaltlich der technischen Überprüfung!

Aushangzeit:

- Rennleiter:


- Zeitnahme:



Datenservice und Zeitnahme:
wige SOLUTIONS GmbH & Co.KG, Meckenheim

Page 2

printed : 16.6.2024 - 13:14



Porsche Sports Cup Nürburgring

15. - 16. Juni 2024

Nürburgring / GP-Kurs, Länge 5137 m

Porsche Sprint Challenge GT4

Klassen - Ergebnis Rennen 2

PORSCHE

20 JAHRE
SPORTS CUP
DEUTSCHLAND

DMSB Reg.Nr. R14211/24

Gestartet : 25

Gewertet : 25

nicht gewertet : 0

Pl.	Nr.	Kl.	Bewerber Fahrer, Ort	Fahrzeug Porsche Club Nr.:	Rd.	Zeit Rückstand	Schnitt Abstand	Schnellste Runde	km/h
KI.1b									
1	35	1b	W&S Motorsport Schneider Luciano, Wannweil (DEU)	Cayman GT4 Clubsport (982)	14	31:29.923 29.366	136.992 08.157	2:07.649 Rd.3	144.875
2	101	1b	SR Motorsport Sander Michael, Bielefeld (DEU)	Cayman GT4 Clubsport (982)	14	31:52.506 51.949	135.375 07.496	2:09.928 Rd.3	142.334
3	78	1b	Moczek Sascha, Steinheim (DEU)	Cayman GT4 Clubsport (982)	14	31:58.436 57.879	134.956 05.883	2:10.362 Rd.4	141.860
4	127	1b	SRS Team Sorg Rennsport Krombach Christoph, Aßlar (DEU)	Cayman GT4 Clubsport MR (982)	14	32:00.484 59.927	134.812 02.048	2:10.365 Rd.3	141.857
5	30	1b	SEEBACH Motorsport Lausberg Kai, Meschede (DEU)	Cayman GT4 Clubsport (982)	14	32:01.495 1:00.938	134.741 01.011	2:09.677 Rd.3	142.610
6	109	1b	East-Racing Motorsport Schubert Lothar, Münsterdorf (DEU)	Cayman GT4 Clubsport MR (982)	14	32:11.689 1:11.132	134.030 10.194	2:10.014 Rd.3	142.240
7	96	1b	Nick Jan, Frankfurt am Main (DEU)	Cayman GT4 Clubsport (982)	14	32:12.216 1:11.659	133.994 00.527	2:10.677 Rd.6	141.518
8	59	1b	Kraft Norbert, Göppingen (DEU)	Cayman GT4 Clubsport (982)	14	32:43.811 1:43.254	131.838 31.595	2:11.392 Rd.3	140.748
9	68	1b	Kamper Jörg, Hamburg (DEU)	Cayman GT4 Clubsport (982)	14	32:45.476 1:44.919	131.726 01.665	2:10.952 Rd.5	141.221
10	13	1b	Meiners Claus, Meschede (DEU)	Cayman GT4 Clubsport MR (982)	14	32:46.252 1:45.695	131.674 00.776	2:13.538 Rd.5	138.486
11	19	1b	Wagner Andreas, Bünde (DEU)	Cayman GT4 Clubsport (982)	14	33:22.234 2:21.677	129.308 11.920	2:15.085 Rd.5	136.900
12	224	1b	Plusline Racing Team Lorbeer Marc, Berlin (DEU)	Cayman GT4 Clubsport (982)	13	31:02.591 1 Runde	129.074 1 Runde	2:15.373 Rd.3	136.609
13	313	1b	FORCH RACING BY ATLAS WARD Karczewski Marcin, Gdynia (POL)	Cayman GT4 Clubsport (982)	13	31:33.678 1 Runde	126.955 31.087	2:14.136 Rd.5	137.869
14	136	1b	Fischer Torben, Schieder-Schwalenberg	Cayman GT4 Clubsport (982)	13	31:34.556 1 Runde	126.896 00.878	2:11.495 Rd.4	140.638
15	203	1b	Bambach Rüdiger, Bad Dürkheim (DEU)	Cayman GT4 Clubsport (982)	12	32:10.368 2 Runden	114.962 1 Runde	2:19.779 Rd.4	132.303
SCHNELLSTE RUNDE : 35 Schneider Luciano 2:07.649 = 144.875 km/h									
KI.1c									
1	143	1c	SRS Team Sorg Rennsport Kalus Niklas, Duisburg (DEU)	Cayman GT4 RS Clubsport (982)	14	31:00.557	139.154	2:05.129 Rd.2	147.793
2	92	1c	SEEBACH Motorsport Roth Sebastian, Meschede (DEU)	Cayman GT4 RS Clubsport (982)	14	31:20.949 20.392	137.646 20.392	2:07.646 Rd.5	144.879
3	29	1c	SEEBACH Motorsport Seebach Marco, Rosbach vor der Höhe	Cayman GT4 RS Clubsport (982)	14	31:21.766 21.209	137.586 00.817	2:06.681 Rd.2	145.982
4	222	1c	Fico Giuseppe, Ibbenbüren (DEU)	Cayman GT4 RS Clubsport (982)	14	31:34.194 33.637	136.683 04.271	2:07.827 Rd.6	144.674
5	110	1c	East-Racing Motorsport Schubert Paul-Henry, Münsterdorf (DEU)	Cayman GT4 RS Clubsport (982)	14	31:36.638 36.081	136.507 02.444	2:06.781 Rd.2	145.867
6	42	1c	[a-workx] Motorsport Team RaceData Reiter Daniel, Köln (DEU)	Cayman GT4 RS Clubsport (982)	14	31:40.766 40.209	136.211 04.128	2:08.860 Rd.6	143.514



Datenservice und Zeitnahme:
wige SOLUTIONS GmbH & Co.KG, Meckenheim

Page 1

printed : 16.6.2024 - 13:14



Porsche Sports Cup Nürburgring

15. - 16. Juni 2024

Nürburgring / GP-Kurs, Länge 5137 m

Porsche Sprint Challenge GT4

Klassen - Ergebnis Rennen 2

PORSCHE

20 JAHRE
SPORTS CUP
DEUTSCHLAND

DMSB Reg.Nr. R14211/24

Gestartet : 25 Gewertet : 25 nicht gewertet : 0

Pl.	Nr.	Kl.	Bewerber Fahrer, Ort	Fahrzeug Porsche Club Nr.:	Rd.	Zeit Rückstand	Schnitt Abstand	Schnellste Runde	km/h
7	74	1c	Schütz Motorsport Manolo , Frankfurt (DEU)	Cayman GT4 RS Clubsport (982)	14	31:44.868 44.311	135.917 04.102	2:09.057 Rd.2	143.295
8	173	1c	FORCH RACING BY ATLAS WARD Karwan Wojciech, Wroclaw (POL)	Cayman GT4 RS Clubsport (982)	14	31:45.010 44.453	135.907 00.142	2:09.380 Rd.3	142.937
9	97	1c	FORCH RACING BY ATLAS WARD Grycz Arkadius, Sroda Slaska (POL)	Cayman GT4 RS Clubsport (982)	14	31:52.553 51.996	135.371 00.047	2:09.054 Rd.3	143.298
10	36	1c	Schütz Motorsport Vitesse Louis, Mainhausen (DEU)	Cayman GT4 RS Clubsport (982)	14	33:10.314 2:09.757	130.082 24.062	2:13.322 Rd.3	138.711

SCHNELLSTE RUNDE : 143 Kalus Niklas 2:05.129 = 147.793 km/h

Vorbehaltlich der technischen Überprüfung !

Aushangzeit:	- Rennleiter:	- Zeitnahme:
--------------	---------------	--------------



Datenservice und Zeitnahme:
wige SOLUTIONS GmbH & Co.KG, Meckenheim

Page 2

printed : 16.6.2024 - 13:14



Porsche Sports Cup Nürburgring

15. - 16. Juni 2024

Nürburgring / GP-Kurs, Länge 5137 m

Porsche Sprint Challenge GT4

Einzelrundenzeiten Rennen 2

PORSCHE

20 JAHRE
SPORTS CUP
DEUTSCHLAND

DMSB Reg.Nr. R14211/24

13 Meiners, Claus / DEU / Cayman GT4 Clubsport MR (982)															
1	2:27.250	2	2:15.442	3	2:13.886	4	2:14.345	5	2:13.538	6	2:16.666	7	2:16.119	8	2:18.149
9	2:18.884	10	2:19.473	11	2:21.901	12	2:23.056	13	2:31.529	14	2:36.014				

19 Wagner, Andreas / DEU / Cayman GT4 Clubsport (982)															
1	2:28.766	2	2:16.384	3	2:15.746	4	2:16.256	5	2:15.085	6	2:15.535	7	2:16.398	8	2:21.279
9	2:21.488	10	2:22.618	11	2:25.690	12	2:27.677	13	2:39.672	14	2:39.640				

29 Seebach, Marco / DEU / Cayman GT4 RS Clubsport (982)															
1	2:11.756	2	2:06.681	3	2:07.773	4	2:07.669	5	2:07.956	6	2:07.528	7	2:09.255	8	2:12.450
9	2:17.672	10	2:18.142	11	2:18.526	12	2:20.165	13	2:24.430	14	2:31.763				

30 Lausberg, Kai / DEU / Cayman GT4 Clubsport (982)															
1	2:21.892	2	2:10.905	3	2:09.677	4	2:11.207	5	2:11.453	6	2:10.948	7	2:12.388	8	2:15.691
9	2:16.935	10	2:17.416	11	2:18.336	12	2:20.064	13	2:32.082	14	2:32.501				

35 Schneider, Luciano / DEU / Cayman GT4 Clubsport (982)															
1	2:18.738	2	2:09.686	3	2:07.649	4	2:09.151	5	2:08.685	6	2:08.756	7	2:10.368	8	2:14.024
9	2:16.175	10	2:16.579	11	2:18.048	12	2:17.523	13	2:25.647	14	2:28.894				

36 Vitesse, Louis / DEU / Cayman GT4 RS Clubsport (982)															
1	2:26.025	2	2:15.299	3	2:13.322	4	2:14.345	5	2:15.059	6	2:20.782	7	2:17.822	8	2:21.420
9	2:21.341	10	2:21.578	11	2:23.297	12	2:25.239	13	2:36.704	14	2:38.081				

42 Reiter, Daniel / DEU / Cayman GT4 RS Clubsport (982)															
1	2:20.378	2	2:10.427	3	2:08.971	4	2:10.752	5	2:09.830	6	2:08.860	7	2:10.450	8	2:14.025
9	2:15.979	10	2:16.791	11	2:19.089	12	2:18.946	13	2:28.236	14	2:28.032				

59 Kraft, Norbert / DEU / Cayman GT4 Clubsport (982)															
1	2:23.140	2	2:11.653	3	2:11.392	4	2:12.300	5	2:13.951	6	2:12.740	7	2:13.978	8	2:17.929
9	2:20.528	10	2:23.428	11	2:25.384	12	2:26.651	13	2:36.021	14	2:34.716				

68 Kamper, Jörg / DEU / Cayman GT4 Clubsport (982)															
1	2:25.047	2	2:15.376	3	2:11.764	4	2:11.391	5	2:10.952	6	2:12.274	7	2:13.434	8	2:18.940
9	2:18.953	10	2:23.513	11	2:25.463	12	2:27.242	13	2:35.204	14	2:35.923				

74 Manolo, / DEU / Cayman GT4 RS Clubsport (982)															
1	2:14.800	2	2:09.057	3	2:09.791	4	2:11.021	5	2:10.804	6	2:09.982	7	2:11.202	8	2:14.146
9	2:17.351	10	2:17.978	11	2:19.101	12	2:21.403	13	2:27.227	14	2:31.005				

78 Moczek, Sascha / DEU / Cayman GT4 Clubsport (982)															
1	2:22.468	2	2:10.870	3	2:10.388	4	2:10.362	5	2:11.523	6	2:10.763	7	2:12.425	8	2:15.913
9	2:16.916	10	2:17.498	11	2:20.616	12	2:19.232	13	2:27.712	14	2:31.750				



Datenservice und Zeitnahme:
wige SOLUTIONS GmbH & Co.KG, Meckenheim

Page 1

printed : 16.6.2024 - 13:14



Porsche Sports Cup Nürburgring

15. - 16. Juni 2024

Nürburgring / GP-Kurs, Länge 5137 m

Porsche Sprint Challenge GT4

Einzelrundenzeiten Rennen 2

PORSCHE

20 JAHRE
SPORTS CUP
DEUTSCHLAND

DMSB Reg.Nr. R14211/24

92 Roth, Sebastian / DEU / Cayman GT4 RS Clubsport (982)															
1	2:16.193	2	2:08.699	3	2:09.057	4	2:07.919	5	2:07.646	6	2:07.652	7	2:09.507	8	2:12.987
9	2:16.658	10	2:15.765	11	2:20.048	12	2:17.301	13	2:23.639	14	2:27.878				

96 Nick, Jan / DEU / Cayman GT4 Clubsport (982)															
1	2:24.107	2	2:12.018	3	2:11.330	4	2:11.507	5	2:11.625	6	2:10.677	7	2:11.539	8	2:15.692
9	2:18.615	10	2:20.677	11	2:22.250	12	2:21.017	13	2:30.144	14	2:31.018				

97 Grycz, Arkadius / POL / Cayman GT4 RS Clubsport (982)															
1	2:16.654	2	2:09.976	3	2:09.054	4	2:09.183	5	2:11.321	6	2:09.549	7	2:11.489	8	2:16.010
9	2:18.979	10	2:18.051	11	2:19.712	12	2:21.007	13	2:29.085	14	2:32.483				

101 Sander, Michael / DEU / Cayman GT4 Clubsport (982)															
1	2:18.392	2	2:10.271	3	2:09.928	4	2:10.521	5	2:10.741	6	2:10.947	7	2:10.927	8	2:15.518
9	2:18.637	10	2:17.280	11	2:18.562	12	2:19.799	13	2:27.591	14	2:33.392				

109 Schubert, Lothar / DEU / Cayman GT4 Clubsport MR (982)															
1	2:18.610	2	2:10.778	3	2:10.014	4	2:12.800	5	2:11.292	6	2:11.292	7	2:12.339	8	2:18.447
9	2:19.339	10	2:21.956	11	2:21.963	12	2:21.733	13	2:29.655	14	2:31.471				

110 Schubert, Paul-Henry / DEU / Cayman GT4 RS Clubsport (982)															
1	2:12.668	2	2:06.781	3	2:07.587	4	2:07.310	5	2:07.830	6	2:07.622	7	2:10.031	8	2:14.066
9	2:18.144	10	2:18.827	11	2:21.978	12	2:21.550	13	2:27.788	14	2:34.456				

127 Krombach, Christoph / DEU / Cayman GT4 Clubsport MR (982)															
1	2:22.784	2	2:11.016	3	2:10.365	4	2:10.497	5	2:11.494	6	2:10.511	7	2:12.653	8	2:18.263
9	2:17.823	10	2:19.747	11	2:19.205	12	2:19.939	13	2:26.055	14	2:30.132				

136 Fischer, Torben / DEU / Cayman GT4 Clubsport (982)															
1	2:25.199	2	2:12.174	3	2:11.844	4	2:11.495	5	2:12.075	6	2:13.441	7	2:13.369	8	2:18.764
pit	2:29.905	10	3:49.046	11	2:24.294	12	2:25.349	13	2:27.601						

143 Kalus, Niklas / DEU / Cayman GT4 RS Clubsport (982)															
1	2:09.780	2	2:05.129	3	2:05.300	4	2:05.632	5	2:06.394	6	2:05.880	7	2:08.529	8	2:11.370
9	2:14.708	10	2:15.734	11	2:17.158	12	2:20.922	13	2:23.818	14	2:30.203				

173 Karwan, Wojciech / POL / Cayman GT4 RS Clubsport (982)															
1	2:20.614	2	2:10.935	3	2:09.380	4	2:10.301	5	2:09.727	6	2:10.282	7	2:11.916	8	2:14.981
9	2:16.738	10	2:16.436	11	2:17.869	12	2:19.291	13	2:26.900	14	2:29.640				

203 Bambach, Rüdiger / DEU / Cayman GT4 Clubsport (982)															
1	2:37.029	2	2:23.660	3	2:20.208	4	2:19.779	5	2:24.513	pit	2:38.043	7	4:36.692	8	2:30.652
9	2:36.336	10	2:38.957	11	2:32.832	12	2:31.667								



Datenservice und Zeitnahme:
wige SOLUTIONS GmbH & Co.KG, Meckenheim

Page 2

printed : 16.6.2024 - 13:14



Porsche Sports Cup Nürburgring

15. - 16. Juni 2024

Nürburgring / GP-Kurs, Länge 5137 m

Porsche Sprint Challenge GT4

Einzelrundenzeiten Rennen 2

PORSCHE

20 JAHRE
SPORTS CUP
DEUTSCHLAND

DMSB Reg.Nr. R14211/24

222 Fico, Giuseppe / DEU / Cayman GT4 RS Clubsport (982)															
1	2:15.123	2	2:09.407	3	2:09.604	4	2:08.543	5	2:07.874	6	2:07.827	7	2:09.181	8	2:12.524
9	2:17.147	10	2:16.165	11	2:20.697	12	2:20.762	13	2:28.281	14	2:31.059				

224 Lorbeer, Marc / DEU / Cayman GT4 Clubsport (982)															
1	2:29.751	2	2:17.401	3	2:15.373	4	2:15.405	5	2:16.823	6	2:17.432	7	2:17.634	8	2:22.220
9	2:25.516	10	2:26.458	11	2:26.511	12	2:31.796	13	2:40.271						

313 Karczewski, Marcin / POL / Cayman GT4 Clubsport (982)															
1	2:30.369	2	2:17.132	3	2:15.430	4	2:15.414	5	2:14.136	6	2:15.523	7	2:16.472	8	2:25.509
9	2:27.060	10	2:34.603	11	2:34.901	12	2:40.595	13	2:46.534						



Datenservice und Zeitnahme:
wige SOLUTIONS GmbH & Co.KG, Meckenheim

Page 3

printed : 16.6.2024 - 13:14



Porsche Sports Cup Nürburgring

15. - 16. Juni 2024

Nürburgring / GP-Kurs, Länge 5137 m

Porsche Sprint Challenge GT4

Sektoren / Lap by Lap Rennen 2

PORSCHE

20 JAHRE SPORTS CUP DEUTSCHLAND

DMSB Reg.Nr. R14211/24

13 Claus Meiners , Cayman GT4 Clubsport MR (982) / DEU

Theoretische Bestzeit: 2:13.061

Lap	Time	S1	S2	S3	Vmax	Lap	Time	S1	S2	S3	Vmax				
1	2:27.250	1:13.599	88	52.012	108	21.639	158	8	2:18.149	1:04.590	100	51.264	108	22.295	158
2	2:15.442	1:03.844	98	50.082	109	21.516	160	9	2:18.884	1:06.090	100	50.840	108	21.954	160
3	2:13.886	1:02.250	100	49.880	109	21.756	160	10	2:19.473	1:06.083	99	51.092	109	22.298	161
4	2:14.345	1:02.517	99	50.310	109	21.518	159	11	2:21.901	1:06.327	91	52.798	106	22.776	160
5	2:13.538	1:02.217	100	49.328	110	21.993	158	12	2:23.056	1:07.014	88	53.276	105	22.766	159
6	2:16.666	1:04.838	98	50.141	108	21.687	160	13	2:31.529	1:10.066	85	56.287	93	25.176	156
7	2:16.119	1:04.110	99	50.350	109	21.659	160	14	2:36.014	1:13.177	83	57.036	99	25.801	154

19 Andreas Wagner , Cayman GT4 Clubsport (982) / DEU

Theoretische Bestzeit: 2:14.329

Lap	Time	S1	S2	S3	Vmax	Lap	Time	S1	S2	S3	Vmax				
1	2:28.766	1:14.660	97	51.952	105	22.154	158	8	2:21.279	1:06.223	89	52.245	104	22.811	159
2	2:16.384	1:04.070	99	50.365	109	21.949	159	9	2:21.488	1:06.420	90	52.612	106	22.456	160
3	2:15.746	1:03.289	100	50.583	109	21.874	158	10	2:22.618	1:06.720	91	52.711	107	23.187	159
4	2:16.256	1:03.743	99	50.531	109	21.982	159	11	2:25.690	1:08.727	93	53.837	103	23.126	159
5	2:15.085	1:03.931	100	49.912	110	21.242	161	12	2:27.677	1:07.491	82	56.115	98	24.071	157
6	2:15.535	1:03.175	95	50.292	110	22.068	160	13	2:39.672	1:13.824	77	59.852	86	25.996	145
7	2:16.398	1:03.420	91	51.225	110	21.753	160	14	2:39.640	1:13.934	69	59.836	91	25.870	146

29 Marco Seebach , Cayman GT4 RS Clubsport (982) / DEU

Theoretische Bestzeit: 2:06.681

Lap	Time	S1	S2	S3	Vmax	Lap	Time	S1	S2	S3	Vmax		
1	2:11.756	1:04.351	102	47.011	20.394	166	8	2:12.450	1:01.891	99	49.095	21.464	164
2	2:06.681	59.530	102	46.826	20.325	165	9	2:17.672	1:04.691	96	50.962	22.019	164
3	2:07.773	59.773	103	47.487	20.513	165	10	2:18.142	1:05.044	99	50.781	22.317	164
4	2:07.669	59.918	103	47.238	20.513	165	11	2:18.526	1:04.739	99	51.183	22.604	164
5	2:07.956	1:00.144	102	47.355	20.457	166	12	2:20.165	1:05.470	95	51.587	23.108	164
6	2:07.528	59.969	103	47.124	20.435	166	13	2:24.430	1:07.195	93	53.606	23.629	162
7	2:09.255	1:00.331	103	48.057	20.867	166	14	2:31.763	1:10.854	87	55.254	25.655	136

30 Kai Lausberg , Cayman GT4 Clubsport (982) / DEU

Theoretische Bestzeit: 2:09.604

Lap	Time	S1	S2	S3	Vmax	Lap	Time	S1	S2	S3	Vmax		
1	2:21.892	1:10.968	98	49.814	21.110	161	8	2:15.691	1:03.115	95	50.985	21.591	161
2	2:10.905	1:01.855	99	48.303	20.747	161	9	2:16.935	1:04.861	94	50.491	21.583	159
3	2:09.677	1:01.148	101	47.816	20.713	161	10	2:17.416	1:05.056	99	50.680	21.680	161
4	2:11.207	1:02.152	100	48.372	20.683	162	11	2:18.336	1:05.144	96	51.269	21.923	161
5	2:11.453	1:02.406	100	48.407	20.640	164	12	2:20.064	1:06.412	89	51.831	21.821	160
6	2:10.948	1:01.566	100	48.476	20.906	161	13	2:32.082	1:13.361	85	54.893	23.828	155
7	2:12.388	1:02.206	98	49.128	21.054	162	14	2:32.501	1:11.572	87	56.446	24.483	156

35 Luciano Schneider , Cayman GT4 Clubsport (982) / DEU

Theoretische Bestzeit: 2:07.649

Lap	Time	S1	S2	S3	Vmax	Lap	Time	S1	S2	S3	Vmax		
1	2:18.738	1:09.754	101	48.251	20.733	164	8	2:14.024	1:02.138	102	50.330	21.556	162
2	2:09.686	1:01.177	101	47.786	20.723	162	9	2:16.175	1:04.290	98	50.736	21.149	163
3	2:07.649	59.959	102	47.296	20.394	163	10	2:16.579	1:04.522	102	50.644	21.413	163
4	2:09.151	1:00.632	100	47.909	20.610	164	11	2:18.048	1:05.110	97	51.084	21.854	161
5	2:08.685	1:00.683	102	47.533	20.469	164	12	2:17.523	1:04.616	99	51.348	21.559	163
6	2:08.756	1:00.446	102	47.787	20.523	164	13	2:25.647	1:07.821	82	54.715	23.111	161
7	2:10.368	1:01.238	100	48.492	20.638	164	14	2:28.894	1:10.467	92	55.449	22.978	156

36 Louis Vitesse , Cayman GT4 RS Clubsport (982) / DEU

Theoretische Bestzeit: 2:13.292

Lap	Time	S1	S2	S3	Vmax	Lap	Time	S1	S2	S3	Vmax		
1	2:26.025	1:13.735	90	50.620	21.670	164	8	2:21.420	1:05.725	89	52.730	22.965	162
2	2:15.299	1:03.708	95	50.027	21.564	166	9	2:21.341	1:06.052	93	52.568	22.721	163
3	2:13.322	1:01.763	99	49.965	21.594	165	10	2:21.578	1:06.162	93	52.554	22.862	165
4	2:14.345	1:02.580	99	49.983	21.782	165	11	2:23.297	1:07.112	93	53.422	22.763	165
5	2:15.059	1:02.218	100	50.447	22.394	164	12	2:25.239	1:06.694	92	55.229	23.316	163



Datenservice und Zeitnahme:
wige SOLUTIONS GmbH & Co.KG, Meckenheim

Page 1

printed : 16.6.2024 - 13:14



Porsche Sports Cup Nürburgring

15. - 16. Juni 2024

Nürburgring / GP-Kurs, Länge 5137 m

Porsche Sprint Challenge GT4

Sektoren / Lap by Lap Rennen 2

PORSCHE

20 JAHRE
SPORTS CUP
DEUTSCHLAND

DMSB Reg.Nr. R14211/24

Lap	Time	S1	S2	S3	Vmax	Lap	Time	S1	S2	S3	Vmax
6	2:20.782	1:05.743	82 52.684	22.355	164	13	2:36.704	1:12.158	73 59.100	25.446	161
7	2:17.822	1:04.548	95 51.412	21.862	165	14	2:38.081	1:12.822	76 59.718	25.541	156



Datenservice und Zeitnahme:
wige SOLUTIONS GmbH & Co.KG, Meckenheim

Page 2

printed : 16.6.2024 - 13:14



KESSLER

VELTINS

DMSB

Porsche Sports Cup Nürburgring

15. - 16. Juni 2024

Nürburgring / GP-Kurs, Länge 5137 m

Porsche Sprint Challenge GT4

Sektoren / Lap by Lap Rennen 2

PORSCHE

20 JAHRE
SPORTS CUP
DEUTSCHLAND

DMSB Reg.Nr. R14211/24

42 Daniel Reiter , Cayman GT4 RS Clubsport (982) / DEU

Theoretische Bestzeit: 2:08.621

Lap	Time	S1	S2	S3	Vmax	Lap	Time	S1	S2	S3	Vmax				
1	2:20.378	1:09.949	100	49.362	111	21.067	165	8	2:14.025	1:01.657	100	50.570	109	21.798	165
2	2:10.427	1:02.362	101	47.499	111	20.566	167	9	2:15.979	1:04.425	99	50.115	109	21.439	167
3	2:08.971	1:00.726	102	47.646	113	20.599	165	10	2:16.791	1:04.102	96	50.698	112	21.991	165
4	2:10.752	1:02.202	103	47.908	112	20.642	166	11	2:19.089	1:05.437	94	51.034	111	22.618	164
5	2:09.830	1:01.207	103	47.423	113	21.200	167	12	2:18.946	1:05.613	101	51.261	110	22.072	165
6	2:08.860	1:00.658	103	47.662	112	20.540	167	13	2:28.236	1:07.001	99	57.822	104	23.413	165
7	2:10.450	1:01.926	102	47.601	113	20.923	167	14	2:28.032	1:09.362	92	55.296	100	23.374	164

59 Norbert Kraft , Cayman GT4 Clubsport (982) / DEU

Theoretische Bestzeit: 2:10.818

Lap	Time	S1	S2	S3	Vmax	Lap	Time	S1	S2	S3	Vmax		
1	2:23.140	1:12.020	95	49.910	21.210	162	8	2:17.929	1:04.512	89	51.197	22.220	161
2	2:11.653	1:02.280	101	48.493	20.880	163	9	2:20.528	1:05.536	85	52.532	22.460	159
3	2:11.392	1:01.552	99	48.758	21.082	161	10	2:23.428	1:07.649	84	52.751	23.028	156
4	2:12.300	1:01.445	99	49.793	21.062	161	11	2:25.384	1:08.055	81	54.107	23.222	159
5	2:13.951	1:03.750	94	49.065	21.136	162	12	2:26.651	1:08.120	82	55.168	23.363	158
6	2:12.740	1:01.945	101	49.694	21.101	161	13	2:36.021	1:11.818	79	59.083	25.120	155
7	2:13.978	1:02.875	98	49.611	21.492	161	14	2:34.716	1:12.378	76	57.884	24.454	157

68 Jörg Kamper , Cayman GT4 Clubsport (982) / DEU

Theoretische Bestzeit: 2:10.952

Lap	Time	S1	S2	S3	Vmax	Lap	Time	S1	S2	S3	Vmax				
1	2:25.047	1:12.745	93	50.405	108	21.897	158	8	2:18.940	1:05.238	92	51.324	108	22.378	162
2	2:15.376	1:04.219	99	49.673	108	21.484	161	9	2:18.953	1:05.440	89	51.319	108	22.194	161
3	2:11.764	1:01.677	100	48.651	109	21.436	160	10	2:23.513	1:08.746	90	51.515	102	23.252	158
4	2:11.391	1:01.517	100	48.574	109	21.300	162	11	2:25.463	1:07.992	85	54.122	98	23.349	159
5	2:10.952	1:01.272	100	48.560	109	21.120	162	12	2:27.242	1:09.416	85	54.507	98	23.319	158
6	2:12.274	1:01.296	100	49.439	110	21.539	161	13	2:35.204	1:11.769	84	58.224	88	25.211	156
7	2:13.434	1:02.617	100	49.019	109	21.798	163	14	2:35.923	1:12.833	83	57.718	91	25.372	157

74 Manolo , Cayman GT4 RS Clubsport (982) / DEU

Theoretische Bestzeit: 2:08.884

Lap	Time	S1	S2	S3	Vmax	Lap	Time	S1	S2	S3	Vmax		
1	2:14.800	1:05.802	102	47.998	21.000	167	8	2:14.146	1:01.979	103	50.112	22.055	165
2	2:09.057	1:00.983	100	47.563	20.511	167	9	2:17.351	1:04.219	92	51.031	22.101	166
3	2:09.791	1:01.182	101	47.723	20.886	166	10	2:17.978	1:05.300	96	50.563	22.115	164
4	2:11.021	1:02.234	101	47.740	21.047	167	11	2:19.101	1:05.032	92	51.312	22.757	164
5	2:10.804	1:01.828	102	47.808	21.168	167	12	2:21.403	1:06.880	91	51.728	22.795	165
6	2:09.982	1:00.810	103	48.037	21.135	167	13	2:27.227	1:08.472	92	54.684	24.071	162
7	2:11.202	1:01.788	100	48.118	21.296	167	14	2:31.005	1:10.843	89	55.578	24.584	160

78 Sascha Moczek , Cayman GT4 Clubsport (982) / DEU

Theoretische Bestzeit: 2:10.030

Lap	Time	S1	S2	S3	Vmax	Lap	Time	S1	S2	S3	Vmax				
1	2:22.468	1:11.302	90	49.903	107	21.263	160	8	2:15.913	1:03.440	98	50.561	109	21.912	161
2	2:10.870	1:02.020	100	48.068	108	20.782	161	9	2:16.916	1:04.926	94	50.729	108	21.261	160
3	2:10.388	1:01.253	100	48.426	108	20.709	161	10	2:17.498	1:05.460	97	50.519	108	21.519	161
4	2:10.362	1:01.278	99	48.338	109	20.746	161	11	2:20.616	1:05.305	99	53.008	107	22.303	161
5	2:11.523	1:02.221	95	48.400	109	20.902	161	12	2:19.232	1:06.081	94	51.594	105	21.557	161
6	2:10.763	1:01.472	99	48.379	109	20.912	160	13	2:27.712	1:08.595	89	55.438	101	23.679	156
7	2:12.425	1:02.377	99	48.928	109	21.120	162	14	2:31.750	1:12.442	88	55.828	99	23.480	159

92 Sebastian Roth , Cayman GT4 RS Clubsport (982) / DEU

Theoretische Bestzeit: 2:07.254

Lap	Time	S1	S2	S3	Vmax	Lap	Time	S1	S2	S3	Vmax		
1	2:16.193	1:08.092	99	47.571	20.530	166	8	2:12.987	1:01.899	98	49.577	21.511	166
2	2:08.699	1:00.456	102	47.509	20.734	168	9	2:16.658	1:05.079	93	50.185	21.394	167
3	2:09.057	1:00.603	102	47.521	20.933	165	10	2:15.765	1:04.338	100	49.600	21.827	168
4	2:07.919	1:00.715	102	46.989	20.215	167	11	2:20.048	1:05.671	94	52.220	22.157	165
5	2:07.646	1:00.050	103	47.177	20.419	168	12	2:17.301	1:05.095	98	50.627	21.579	166



Datenservice und Zeitnahme:
wige SOLUTIONS GmbH & Co.KG, Meckenheim

Page 3

printed : 16.6.2024 - 13:14



Porsche Sports Cup Nürburgring

15. - 16. Juni 2024

Nürburgring / GP-Kurs, Länge 5137 m

Porsche Sprint Challenge GT4

Sektoren / Lap by Lap Rennen 2

PORSCHE

20 JAHRE
SPORTS CUP
DEUTSCHLAND

DMSB Reg.Nr. R14211/24

Lap	Time	S1	S2	S3	Vmax	Lap	Time	S1	S2	S3	Vmax		
6	2:07.652	1:00.213	102	47.136	20.303	168	13	2:23.639	1:05.955	95	52.805	24.879	163
7	2:09.507	1:00.787	99	48.144	20.576	167	14	2:27.878	1:10.204	89	53.594	24.080	162



Datenservice und Zeitnahme:
wige SOLUTIONS GmbH & Co.KG, Meckenheim

Page 4

printed : 16.6.2024 - 13:14



KESSLER

VELTINS



Porsche Sports Cup Nürburgring

15. - 16. Juni 2024

Nürburgring / GP-Kurs, Länge 5137 m

Porsche Sprint Challenge GT4

Sektoren / Lap by Lap Rennen 2

PORSCHE

20 JAHRE SPORTS CUP DEUTSCHLAND

DMSB Reg.Nr. R14211/24

96 Jan Nick , Cayman GT4 Clubsport (982) / DEU

Theoretische Bestzeit: 2:10.325

Lap	Time	S1	S2	S3	Vmax	Lap	Time	S1	S2	S3	Vmax				
1	2:24.107	1:12.442	98	50.351	109	21.314	158	8	2:15.692	1:02.748	100	51.505	109	21.439	160
2	2:12.018	1:01.984	99	49.114	110	20.920	159	9	2:18.615	1:05.454	98	51.389	110	21.772	158
3	2:11.330	1:01.095	100	49.332	109	20.903	159	10	2:20.677	1:06.502	91	51.927	110	22.248	159
4	2:11.507	1:01.262	100	49.152	109	21.093	160	11	2:22.250	1:06.948	95	52.540	109	22.762	159
5	2:11.625	1:02.248	100	48.435	109	20.942	161	12	2:21.017	1:06.967	92	52.077	109	21.973	160
6	2:10.677	1:00.987	101	48.647	110	21.043	159	13	2:30.144	1:09.326	81	56.754	98	24.064	158
7	2:11.539	1:01.973	100	48.594	109	20.972	161	14	2:31.018	1:10.954	79	56.778	102	23.286	157

97 Arkadius Grycz , Cayman GT4 RS Clubsport (982) / POL

Theoretische Bestzeit: 2:08.707

Lap	Time	S1	S2	S3	Vmax	Lap	Time	S1	S2	S3	Vmax				
1	2:16.654	1:07.882	102	48.268	112	20.504	166	8	2:16.010	1:02.627	101	51.258	109	22.125	164
2	2:09.976	1:00.953	102	48.354	112	20.669	165	9	2:18.979	1:06.031	94	51.256	111	21.692	167
3	2:09.054	1:00.583	102	48.030	112	20.441	166	10	2:18.051	1:04.982	96	50.430	111	22.639	166
4	2:09.183	1:00.793	101	47.694	113	20.696	166	11	2:19.712	1:05.328	97	51.850	100	22.534	164
5	2:11.321	1:02.631	99	48.056	112	20.634	166	12	2:21.007	1:07.210	90	52.005	110	21.792	165
6	2:09.549	1:01.132	102	47.683	112	20.734	167	13	2:29.085	1:10.281	79	55.057	104	23.747	164
7	2:11.489	1:02.144	99	48.634	112	20.711	166	14	2:32.483	1:13.252	80	55.811	106	23.420	164

101 Michael Sander , Cayman GT4 Clubsport (982) / DEU

Theoretische Bestzeit: 2:09.527

Lap	Time	S1	S2	S3	Vmax	Lap	Time	S1	S2	S3	Vmax				
1	2:18.392	1:09.285	100	47.974	109	21.133	161	8	2:15.518	1:02.546	95	51.314	108	21.658	161
2	2:10.271	1:01.010	100	47.910	108	21.351	160	9	2:18.637	1:06.170	97	50.794	109	21.673	161
3	2:09.928	1:00.869	100	48.187	109	20.872	162	10	2:17.280	1:05.239	101	50.337	109	21.704	161
4	2:10.521	1:00.984	101	48.715	109	20.822	162	11	2:18.562	1:05.599	99	50.833	109	22.130	159
5	2:10.741	1:01.298	101	48.385	109	21.058	161	12	2:19.799	1:07.240	96	50.909	110	21.650	161
6	2:10.947	1:02.219	101	47.980	109	20.748	163	13	2:27.591	1:08.780	89	54.562	101	24.249	158
7	2:10.927	1:01.743	101	48.286	110	20.898	162	14	2:33.392	1:14.018	80	55.282	99	24.092	156

109 Lothar Schubert , Cayman GT4 Clubsport MR (982) / DEU

Theoretische Bestzeit: 2:09.613

Lap	Time	S1	S2	S3	Vmax	Lap	Time	S1	S2	S3	Vmax				
1	2:18.610	1:09.619	100	48.090	112	20.901	163	8	2:18.447	1:03.369	83	52.146	104	22.932	161
2	2:10.778	1:01.805	100	48.302	112	20.671	163	9	2:19.339	1:06.049	85	51.501	111	21.789	160
3	2:10.014	1:00.881	100	48.061	113	21.072	161	10	2:21.956	1:07.640	82	52.140	111	22.176	160
4	2:12.800	1:03.293	101	48.575	112	20.932	163	11	2:21.963	1:06.808	86	52.795	109	22.360	161
5	2:11.292	1:01.547	98	48.815	112	20.930	161	12	2:21.733	1:07.092	83	52.593	109	22.048	161
6	2:11.292	1:01.366	100	48.606	112	21.320	162	13	2:29.655	1:09.318	82	56.504	97	23.833	159
7	2:12.339	1:01.826	99	49.251	112	21.262	162	14	2:31.471	1:11.610	76	55.993	102	23.868	158

110 Paul-Henry Schubert , Cayman GT4 RS Clubsport (982) / DEU

Theoretische Bestzeit: 2:06.642

Lap	Time	S1	S2	S3	Vmax	Lap	Time	S1	S2	S3	Vmax				
1	2:12.668	1:05.384	102	47.052	114	20.232	166	8	2:14.066	1:02.020	99	50.083	112	21.963	167
2	2:06.781	59.890	102	46.863	114	20.028	167	9	2:18.144	1:05.062	97	50.951	110	22.131	167
3	2:07.587	59.938	103	47.398	114	20.251	166	10	2:18.827	1:06.276	95	50.800	114	21.751	167
4	2:07.310	59.751	103	47.091	114	20.468	167	11	2:21.978	1:06.501	97	52.596	100	22.881	165
5	2:07.830	1:00.275	103	47.045	115	20.510	167	12	2:21.550	1:06.927	99	51.998	111	22.625	166
6	2:07.622	1:00.156	102	47.194	115	20.272	166	13	2:27.788	1:08.552	87	55.614	105	23.622	164
7	2:10.031	1:00.399	102	48.404	114	21.228	167	14	2:34.456	1:13.376	83	57.150	102	23.930	150

127 Christoph Krombach , Cayman GT4 Clubsport MR (982) / DEU

Theoretische Bestzeit: 2:10.264

Lap	Time	S1	S2	S3	Vmax	Lap	Time	S1	S2	S3	Vmax				
1	2:22.784	1:11.686	98	49.856		21.242	159	8	2:18.263	1:03.905	98	52.814		21.544	161
2	2:11.016	1:01.954	100	48.282		20.780	161	9	2:17.823	1:05.102	94	50.988		21.733	160
3	2:10.365	1:01.536	100	48.016		20.813	159	10	2:19.747	1:06.306	99	51.580		21.861	159
4	2:10.497	1:01.541	101	48.244		20.712	161	11	2:19.205	1:06.074	97	51.423		21.708	161
5	2:11.494	1:02.014	100	48.645		20.835	161	12	2:19.939	1:06.017	98	51.984		21.938	160



Datenservice und Zeitnahme:
wige SOLUTIONS GmbH & Co.KG, Meckenheim

Page 5

printed : 16.6.2024 - 13:14



Porsche Sports Cup Nürburgring

15. - 16. Juni 2024

Nürburgring / GP-Kurs, Länge 5137 m

Porsche Sprint Challenge GT4

Sektoren / Lap by Lap Rennen 2

PORSCHE

20 JAHRE
SPORTS CUP
DEUTSCHLAND

DMSB Reg.Nr. R14211/24

Lap	Time	S1	S2	S3	Vmax	Lap	Time	S1	S2	S3	Vmax		
6	2:10.511	1:01.536	101	48.229	20.746	162	13	2:26.055	1:08.643	96	54.057	23.355	158
7	2:12.653	1:02.442	99	49.107	21.104	161	14	2:30.132	1:10.831	87	55.756	23.545	158



Datenservice und Zeitnahme:
wige SOLUTIONS GmbH & Co.KG, Meckenheim

Page 6

printed : 16.6.2024 - 13:14



Porsche Sports Cup Nürburgring

15. - 16. Juni 2024

Nürburgring / GP-Kurs, Länge 5137 m

Porsche Sprint Challenge GT4

Sektoren / Lap by Lap Rennen 2

PORSCHE

20 JAHRE
SPORTS CUP
DEUTSCHLAND

DMSB Reg.Nr. R14211/24

136 Torben Fischer , Cayman GT4 Clubsport (982) / DEU								Theoretische Bestzeit: 2:11.058							
Lap	Time	S1	S2	S3	Vmax	Lap	Time	S1	S2	S3	Vmax				
1	2:25.199	1:13.503	90	49.816	109	21.880	163	8	2:18.764	1:05.007	93	51.452	104	22.305	162
2	2:12.174	1:02.788	100	48.287	109	21.099	162	9	2:29.905	1:07.132	82	52.469	102		
3	2:11.844	1:01.845	100	48.788	109	21.211	163	10	3:49.046	2:30.819	85	54.773	101	23.454	151
4	2:11.495	1:01.843	99	48.724	109	20.928	162	11	2:24.294	1:08.038	92	53.048	104	23.208	160
5	2:12.075	1:02.243	97	48.672	110	21.160	163	12	2:25.349	1:07.300	87	54.376	103	23.673	160
6	2:13.441	1:02.228	96	49.888	109	21.325	161	13	2:27.601	1:09.120	84	55.213	104	23.268	161
7	2:13.369	1:02.652	100	49.139	109	21.578	161								

143 Niklas Kalus , Cayman GT4 RS Clubsport (982) / DEU								Theoretische Bestzeit: 2:05.092							
Lap	Time	S1	S2	S3	Vmax	Lap	Time	S1	S2	S3	Vmax				
1	2:09.780	1:03.664	103	46.400	113	19.716	168	8	2:11.370	1:01.469	98	49.396	112	20.505	167
2	2:05.129	59.194	103	46.242	113	19.693	169	9	2:14.708	1:03.906	99	49.636	113	21.166	168
3	2:05.300	59.157	104	46.414	113	19.729	168	10	2:15.734	1:04.531	89	50.084	113	21.119	168
4	2:05.632	59.269	104	46.566	113	19.797	169	11	2:17.158	1:04.346	93	50.801	111	22.011	168
5	2:06.394	59.701	104	46.684	112	20.009	169	12	2:20.922	1:05.800	89	52.356	107	22.766	167
6	2:05.880	59.709	104	46.399	112	19.772	169	13	2:23.818	1:06.206	87	54.438	103	23.174	166
7	2:08.529	1:00.138	98	47.973	112	20.418	167	14	2:30.203	1:10.392	82	55.988	98	23.823	144

173 Wojciech Karwan , Cayman GT4 RS Clubsport (982) / POL								Theoretische Bestzeit: 2:08.853							
Lap	Time	S1	S2	S3	Vmax	Lap	Time	S1	S2	S3	Vmax				
1	2:20.614	1:10.299	97	49.367	112	20.948	166	8	2:14.981	1:02.671	87	50.489	106	21.821	163
2	2:10.935	1:02.447	98	48.002	112	20.486	167	9	2:16.738	1:04.710	95	50.584	105	21.444	166
3	2:09.380	1:01.162	99	47.790	112	20.428	166	10	2:16.436	1:04.303	94	50.451	107	21.682	165
4	2:10.301	1:01.439	103	48.027	112	20.835	164	11	2:17.869	1:05.045	95	51.134	109	21.690	165
5	2:09.727	1:00.815	104	47.610	113	21.302	166	12	2:19.291	1:05.952	95	51.665	105	21.674	166
6	2:10.282	1:01.404	94	48.042	112	20.836	165	13	2:26.900	1:07.954	89	55.052	99	23.894	162
7	2:11.916	1:02.259	100	48.711	109	20.946	165	14	2:29.640	1:11.122	86	55.371	100	23.147	163

203 Rüdiger Bambach , Cayman GT4 Clubsport (982) / DEU								Theoretische Bestzeit: 2:19.685							
Lap	Time	S1	S2	S3	Vmax	Lap	Time	S1	S2	S3	Vmax				
1	2:37.029	1:17.762	93	55.036		24.231	154	7	4:36.692	3:14.250	87	58.164		24.278	156
2	2:23.660	1:06.671	97	53.665		23.324	157	8	2:30.652	1:09.768	94	56.565		24.319	150
3	2:20.208	1:04.969	99	52.465		22.774	157	9	2:36.336	1:14.502	64	55.977		25.857	156
4	2:19.779	1:04.691	99	52.559		22.529	156	10	2:38.957	1:14.533	86	59.027		25.397	157
5	2:24.513	1:08.134	98	53.354		23.025	156	11	2:32.832	1:11.591	92	56.559		24.682	156
6	2:38.043	1:07.524	89	57.859				12	2:31.667	1:10.875	92	56.574		24.218	155

222 Giuseppe Fico , Cayman GT4 RS Clubsport (982) / DEU								Theoretische Bestzeit: 2:07.414							
Lap	Time	S1	S2	S3	Vmax	Lap	Time	S1	S2	S3	Vmax				
1	2:15.123	1:07.058	101	47.381	112	20.684	166	8	2:12.524	1:02.090	99	49.190	112	21.244	167
2	2:09.407	1:01.186	102	47.682	111	20.539	166	9	2:17.147	1:05.578	96	50.271	111	21.298	167
3	2:09.604	1:01.388	103	47.409	112	20.807	166	10	2:16.165	1:04.978	101	49.925	112	21.262	168
4	2:08.543	1:01.058	103	47.070	112	20.415	167	11	2:20.697	1:06.570	89	51.859	110	22.268	165
5	2:07.874	1:00.307	103	47.191	112	20.376	169	12	2:20.762	1:06.172	91	51.897	110	22.693	165
6	2:07.827	59.968	103	47.369	112	20.490	168	13	2:28.281	1:08.875	82	55.543	101	23.863	164
7	2:09.181	1:00.678	100	47.937	112	20.566	169	14	2:31.059	1:12.178	88	55.452	104	23.429	163

224 Marc Lorbeer , Cayman GT4 Clubsport (982) / DEU								Theoretische Bestzeit: 2:14.649							
Lap	Time	S1	S2	S3	Vmax	Lap	Time	S1	S2	S3	Vmax				
1	2:29.751	1:15.186	95	52.485	106	22.080	157	8	2:22.220	1:07.029	94	51.974	104	23.217	160
2	2:17.401	1:04.626	99	50.917	108	21.858	159	9	2:25.516	1:07.715	89	53.953	93	23.848	159
3	2:15.373	1:03.877	100	49.768	108	21.728	161	10	2:26.458	1:08.828	94	54.184	101	23.446	160
4	2:15.405	1:03.243	100	50.524	108	21.638	158	11	2:26.511	1:09.096	94	53.960	101	23.455	160
5	2:16.823	1:04.777	100	50.143	109	21.903	160	12	2:31.796	1:09.383	93	57.683	92	24.730	155
6	2:17.432	1:04.371	99	51.185	108	21.876	160	13	2:40.271	1:14.526	85	1:00.038	84	25.707	147



Datenservice und Zeitnahme:
wige SOLUTIONS GmbH & Co.KG, Meckenheim



Porsche Sports Cup Nürburgring

15. - 16. Juni 2024

Nürburgring / GP-Kurs, Länge 5137 m

Porsche Sprint Challenge GT4

Sektoren / Lap by Lap Rennen 2

PORSCHE

20 JAHRE
SPORTS CUP
DEUTSCHLAND

DMSB Reg.Nr. R14211/24


Lap	Time	S1	S2	S3	Vmax	Lap	Time	S1	S2	S3	Vmax
7	2:17.634	1:05.004	99	50.610	108	22.020	159				



Datenservice und Zeitnahme:
wige SOLUTIONS GmbH & Co.KG, Meckenheim

Page 8

printed : 16.6.2024 - 13:14



KESSLER

VELTINS

DMSB

Porsche Sports Cup Nürburgring

15. - 16. Juni 2024

Nürburgring / GP-Kurs, Länge 5137 m

Porsche Sprint Challenge GT4

Sektoren / Lap by Lap Rennen 2

PORSCHE

20 JAHRE
SPORTS CUP
DEUTSCHLAND

DMSB Reg.Nr. R14211/24

313 Marcin Karczewski , Cayman GT4 Clubsport (982) / POL

Theoretische Bestzeit: 2:13.955

Lap	Time	S1	S2	S3	Vmax	Lap	Time	S1	S2	S3	Vmax				
1	2:30.369	1:16.178	91	51.766	105	22.425	161	8	2:25.509	1:09.863	97	52.795	98	22.851	160
2	2:17.132	1:04.553	99	50.605	108	21.974	160	9	2:27.060	1:08.776	83	54.511	96	23.773	160
3	2:15.430	1:04.172	99	49.749	110	21.509	163	10	2:34.603	1:11.979	78	57.686	95	24.938	158
4	2:15.414	1:03.355	100	50.218	110	21.841	161	11	2:34.901	1:12.195	76	57.554	95	25.152	140
5	2:14.136	1:03.006	99	49.930	108	21.200	163	12	2:40.595	1:14.212	71	1:00.257	89	26.126	153
6	2:15.523	1:03.227	97	50.250	110	22.046	161	13	2:46.534	1:17.769	76	1:02.413	88	26.352	153
7	2:16.472	1:03.984	98	50.608	109	21.880	161								



Datenservice und Zeitnahme:
wige SOLUTIONS GmbH & Co.KG, Meckenheim

Page 9

printed : 16.6.2024 - 13:14



Porsche Sports Cup Nürburgring

15. - 16. Juni 2024

Nürburgring / GP-Kurs, Länge 5137 m

Porsche Sprint Challenge GT4

Persönliche Bestwerte Rennen 2

PORSCHE

20 JAHRE SPORTS CUP DEUTSCHLAND

DMSB Reg.Nr. R14211/24

Pos.	Sector 1			Sector 2			Sector 3			theoretische Bestzeit				
	No	Name	Zeit	No	Name	Zeit	No	Name	Zeit	No	Name	theoretische	Best	Pos
1	143	Kalus N.	59.157	143	Kalus N.	46.242	143	Kalus N.	19.693	143	Kalus N.	2:05.092	2:05.129	
2	29	Seebach M.	59.530	29	Seebach M.	46.826	110	Schubert P.	20.028	110	Schubert P.	2:06.642	2:06.781	
3	110	Schubert P.	59.751	110	Schubert P.	46.863	92	Roth S.	20.215	29	Seebach M.	2:06.681	2:06.681	
4	35	Schneider L.	59.959	92	Roth S.	46.989	29	Seebach M.	20.325	92	Roth S.	2:07.254	2:07.646	
5	222	Fico G.	59.968	222	Fico G.	47.070	222	Fico G.	20.376	222	Fico G.	2:07.414	2:07.827	
6	92	Roth S.	1:00.050	35	Schneider L.	47.296	35	Schneider L.	20.394	35	Schneider L.	2:07.649	2:07.649	
7	97	Grycz A.	1:00.583	42	Reiter D.	47.423	173	Karwan W.	20.428	42	Reiter D.	2:08.621	2:08.860	
8	42	Reiter D.	1:00.658	74	Manolo	47.563	97	Grycz A.	20.441	97	Grycz A.	2:08.707	2:09.054	
9	74	Manolo	1:00.810	173	Karwan W.	47.610	74	Manolo	20.511	173	Karwan W.	2:08.853	2:09.380	
10	173	Karwan W.	1:00.815	97	Grycz A.	47.683	42	Reiter D.	20.540	74	Manolo	2:08.884	2:09.057	
11	101	Sander M.	1:00.869	30	Lausberg K.	47.816	30	Lausberg K.	20.640	101	Sander M.	2:09.527	2:09.928	
12	109	Schubert L.	1:00.881	101	Sander M.	47.910	109	Schubert L.	20.671	30	Lausberg K.	2:09.604	2:09.677	
13	96	Nick J.	1:00.987	127	Krombach C.	48.016	78	Moczek S.	20.709	109	Schubert L.	2:09.613	2:10.014	
14	30	Lausberg K.	1:01.148	109	Schubert L.	48.061	127	Krombach C.	20.712	78	Moczek S.	2:10.030	2:10.362	
15	78	Moczek S.	1:01.253	78	Moczek S.	48.068	101	Sander M.	20.748	127	Krombach C.	2:10.264	2:10.365	
16	68	Kamper J.	1:01.272	136	Fischer T.	48.287	59	Kraft N.	20.880	96	Nick J.	2:10.325	2:10.677	
17	59	Kraft N.	1:01.445	96	Nick J.	48.435	96	Nick J.	20.903	59	Kraft N.	2:10.818	2:11.392	
18	127	Krombach C.	1:01.536	59	Kraft N.	48.493	136	Fischer T.	20.928	68	Kamper J.	2:10.952	2:10.952	
19	36	Vitesse L.	1:01.763	68	Kamper J.	48.560	68	Kamper J.	21.120	136	Fischer T.	2:11.058	2:11.495	
20	136	Fischer T.	1:01.843	13	Meiners C.	49.328	313	Karczewski M.	21.200	13	Meiners C.	2:13.061	2:13.538	
21	13	Meiners C.	1:02.217	313	Karczewski M.	49.749	19	Wagner A.	21.242	36	Vitesse L.	2:13.292	2:13.322	
22	313	Karczewski M.	1:03.006	224	Lorbeer M.	49.768	13	Meiners C.	21.516	313	Karczewski M.	2:13.955	2:14.136	
23	19	Wagner A.	1:03.175	19	Wagner A.	49.912	36	Vitesse L.	21.564	19	Wagner A.	2:14.329	2:15.085	
24	224	Lorbeer M.	1:03.243	36	Vitesse L.	49.965	224	Lorbeer M.	21.638	224	Lorbeer M.	2:14.649	2:15.373	
25	203	Bambach R.	1:04.691	203	Bambach R.	52.465	203	Bambach R.	22.529	203	Bambach R.	2:19.685	2:19.779	



Datenservice und Zeitnahme:
wige SOLUTIONS GmbH & Co.KG, Meckenheim

Page 1

printed : 16.6.2024 - 13:15



KESSLER

VELTINS



Porsche Sports Cup Nürburgring

15. - 16. Juni 2024

Nürburgring / GP-Kurs, Länge 5137 m

Porsche Sprint Challenge GT4

Speedmessung Rennen 2

PORSCHE

20 JAHRE
SPORTS CUP
DEUTSCHLAND

DMSB Reg.Nr. R14211/24

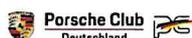
Rang	StNr	Fahrer	Fahrzeug	Speed
1	110	Schubert Paul-Henry	Cayman GT4 RS Clubsport (982)	115
2	42	Reiter Daniel	Cayman GT4 RS Clubsport (982)	113
2	97	Grycz Arkadius	Cayman GT4 RS Clubsport (982)	113
2	109	Schubert Lothar	Cayman GT4 Clubsport MR (982)	113
2	143	Kalus Niklas	Cayman GT4 RS Clubsport (982)	113
2	173	Karwan Wojciech	Cayman GT4 RS Clubsport (982)	113
7	222	Fico Giuseppe	Cayman GT4 RS Clubsport (982)	112
8	13	Meiners Claus	Cayman GT4 Clubsport MR (982)	110
8	19	Wagner Andreas	Cayman GT4 Clubsport (982)	110
8	68	Kamper Jörg	Cayman GT4 Clubsport (982)	110
8	96	Nick Jan	Cayman GT4 Clubsport (982)	110
8	101	Sander Michael	Cayman GT4 Clubsport (982)	110
8	136	Fischer Torben	Cayman GT4 Clubsport (982)	110
8	313	Karczewski Marcin	Cayman GT4 Clubsport (982)	110
15	78	Moczek Sascha	Cayman GT4 Clubsport (982)	109
15	224	Lorbeer Marc	Cayman GT4 Clubsport (982)	109
17	29	Seebach Marco	Cayman GT4 RS Clubsport (982)	0
17	30	Lausberg Kai	Cayman GT4 Clubsport (982)	0
17	35	Schneider Luciano	Cayman GT4 Clubsport (982)	0
17	36	Vitesse Louis	Cayman GT4 RS Clubsport (982)	0
17	59	Kraft Norbert	Cayman GT4 Clubsport (982)	0
17	74	Manolo	Cayman GT4 RS Clubsport (982)	0
17	92	Roth Sebastian	Cayman GT4 RS Clubsport (982)	0
17	127	Krombach Christoph	Cayman GT4 Clubsport MR (982)	0
17	203	Bambach Rüdiger	Cayman GT4 Clubsport (982)	0



Datenservice und Zeitnahme:
wige SOLUTIONS GmbH & Co.KG, Meckenheim

Page 1

printed : 16.6.2024 - 13:15



LAPCHART Rennen 2

Porsche Sprint Challenge GT4

Porsche Sports Cup Nürburgring

POS	1	2	3	4	5	6	7	8	9	10	11	12	13	14	15	16	17	18	19	20	21	22	23	24	25	26	
LAP1	143	29	110	74	222	92	97	101	109	35	42	173	30	78	127	59	96	68	136	36	13	19	224	313	203		
LAP2	143	29	110	74	222	92	97	35	101	109	42	173	30	78	127	59	96	136	68	36	13	19	224	313	203		
LAP3	143	29	110	74	92	222	97	35	101	109	42	173	30	78	127	59	96	136	68	36	13	19	224	313	203		
LAP4	143	29	110	92	222	74	97	35	101	42	173	109	30	78	127	59	96	136	68	36	13	19	224	313	203		
LAP5	143	29	110	92	222	35	74	97	101	42	173	109	30	78	127	96	59	136	68	36	13	19	313	224	203		
LAP6	143	29	110	92	222	35	74	97	42	101	173	109	30	78	127	96	59	136	68	13	36	19	313	224	203		
LAP7	143	29	110	92	222	35	74	97	42	101	173	109	30	78	127	96	59	136	68	13	36	19	313	224	203		
LAP8	143	29	110	92	222	35	74	97	42	101	173	30	78	109	127	96	59	136	68	13	36	19	313	224	203		
LAP9	143	29	110	92	222	35	74	42	97	173	101	30	78	109	127	96	59	68	136	13	36	19	313	224	203		
LAP10	143	29	110	92	222	35	74	42	97	173	101	30	78	127	109	96	59	68	13	36	19	224	313	136	203		
LAP11	143	29	92	110	222	35	74	42	173	97	101	30	78	127	109	96	59	68	13	36	19	224	313	136	203		
LAP12	143	29	92	110	222	35	42	74	173	97	101	30	78	127	109	96	59	68	13	36	19	224	313	136	203		
LAP13	143	29	92	35	110	222	42	74	173	101	97	78	30	127	109	96	59	68	13	36	19	224	313	136			
LAP14	143	92	29	35	222	110	42	74	173	101	97	78	127	30	109	96	59	68	13	36	19						

Punktstand / Porsche Sprint Challenge GT4

RG	NR	NAME	SUM	Hockenheim I. - 1		Nürburgring - 1		Nürburgring - 2						
				01	02	03	04	05	06	07	08	09	10	11
Klasse 1b														
1	35	Schneider, Luciano / DEU	96	24	24	24	24							
2	127	Krombach, Christoph / DEU	68	19	19	16	14							
3	109	Schubert, Lothar / DEU	52	16	12	14	10							
4	78	Moczek, Sascha / DEU	47	8	16	7	16							
5	30	Lausberg, Kai / DEU	31	5	6	8	12							
6	96	Nick, Jan / DEU	27	12	7		8							
7	68	Kamper, Jörg / DEU	25	7		12	6							
8	289	Töpel, Thorsten / DEU	16	6	10									
9	136	Fischer, Torben / DEU	15	10		5								
10	224	Lorbeer, Marc / DEU	14		14									
11	313	Karczewski, Marcin / POL	0											
11	203	Bambach, Rüdiger / DEU	0											

Klasse 1c

1	143	Kalus, Niklas / DEU	89.6	22.8	22.8	22	22							
2	92	Roth, Sebastian / DEU	54.6	10.8	14.8	12	17							
3	110	Schubert, Paul-Henry / DEU	44.8		17.8	17	10							
4	29	Seebach, Marco / DEU	28.8	14.8	-	-	14							
5	74	Manolo, / DEU	25.6	4.8	8.8	6	6							
6	42	Reiter, Daniel / DEU	24.8	8.8		8	8							
6	29	Kilb, Jochen / DEU	24.8	-	10.8	14	-							
8	173	Karwan, Wojciech / POL	20.6	5.8	5.8	4	5							
9	222	Fico, Giuseppe / DEU	18.8	6.8	-	-	12							
10	97	Grycz, Arkadius / POL	14	-	-	10	4							
11	222	Müller, Desiree / DEU	11.8	-	6.8	5	-							
12	36	Vitesse, Louis / DEU	10.8		4.8	3	3							